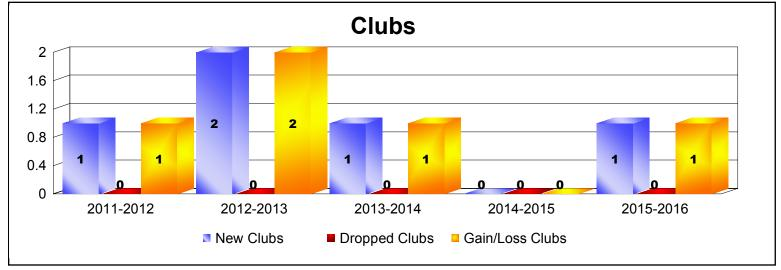
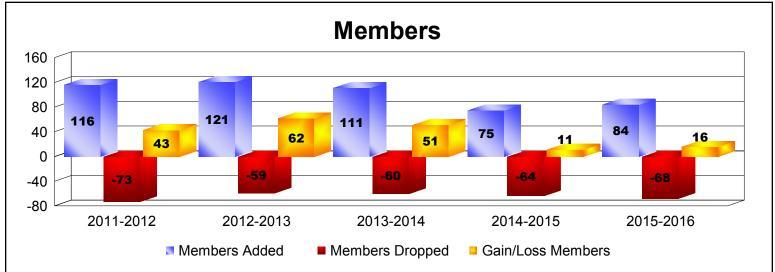
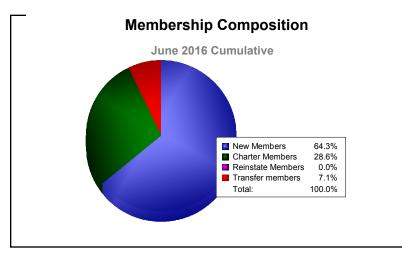
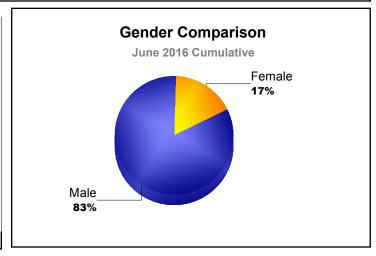
District 111SN As of June 2016 Cumulative

Year	New Clubs	Dropped Clubs	Gain/ Loss Clubs	New Members	Charter Members	Reinstate Members	Transfer Members	Total Member Added	Total Members Dropped	Gain/ Loss Members
2011-2012	1	0	1	87	22	1	6	116	-73	43
2012-2013	2	0	2	59	53	1	8	121	-59	62
2013-2014	1	0	1	72	31	0	8	111	-60	51
2014-2015	0	0	0	69	0	0	6	75	-64	11
2015-2016	1	0	1	54	24	0	6	84	-68	16
Average	1	0	1	68	26	0	7	101	-65	37









MBR0065 Page 1 of 1 9/15/2016 10:44:48AM